

EXIT & EMERGENCY SERIES

EXE EDGE-LIT EXIT SIGN



FEATURES

- Dual-voltage input 120V/277V Edge-Lit Exit Sign
- High-polish, injection-molded acrylic panel, ultrasonically welded to eliminate visible hardware
- Aluminum, black, and white housing finish options
- Green and red letter color options
- Surface or recessed mounting models available
- Single & double sided face plate models available
- Mirror divider on double-face versions
- Graduated depth of molded letters provides uniform light distribution on graphics
- Field-installable chevron directional indicator
- Maintenance-free nickel-cadmium battery backup standard on all models
- Provided with test switch and AC-On Indicator
- Damp Location Listed
- Temp rating: 60°-86°F (20°-30°C) ambient
- UL 924 Listed
- CSA Listed



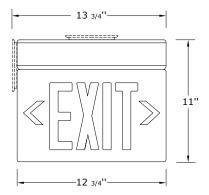


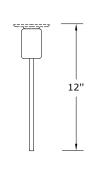


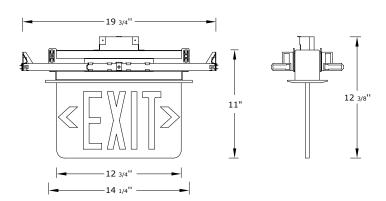












Example Part Number: EXE1-U-R-2RA-B

ORDERING GUIDE:

MODEL	DRIVER	MOUNTING		SIDES	COLOR	HOUSING	BATTERY BACKUP
EXE1	U 120-277V	S Surface Mount	1	One-Sided	R Red Letters	A Aluminum	B Battery Backup
		R Recessed Mount	2	Two-Sided	G Green Letters	B Black	
						W White	

EXEMSPEC0124 Page 1 of 2



EXIT & EMERGENCY SERIES EXE EDGE-LIT EXIT SIGN

ORDERING GUIDE:

PART NUMBER	DESCRIPTION	QUICK SHIP					
	SURFACE MOUNT	CK 817					
EXE1-U-S-1RA-B	Edge-Lit Exit Sign, Surface Mount, Aluminum Housing, Red Letters, One Sided, Battery Backup						
EXE1-U-S-1RB-B	Edge-Lit Exit Sign, Surface Mount, Black Housing, Red Letters, One Sided, Battery Backup						
EXE1-U-S-1RW-B	Edge-Lit Exit Sign, Surface Mount, White Housing, Red Letters, One Sided, Battery Backup						
EXE1-U-S-2RA-B	Edge-Lit Exit Sign, Surface Mount, Aluminum Housing, Red Letters, Two Sided, Battery Backup	✓					
EXE1-U-S-2RB-B	Edge-Lit Exit Sign, Surface Mount, Black Housing, Red Letters, Two Sided, Battery Backup	✓					
EXE1-U-S-2RW-B	Edge-Lit Exit Sign, Surface Mount, White Housing, Red Letters, Two Sided, Battery Backup	✓					
EXE1-U-S-1GA-B	Edge-Lit Exit Sign, Surface Mount, Aluminum Housing, Green Letters, One Sided, Battery Backup						
EXE1-U-S-1GB-B	Edge-Lit Exit Sign, Surface Mount, Black Housing, Green Letters, One Sided, Battery Backup						
EXE1-U-S-1GW-B	Edge-Lit Exit Sign, Surface Mount, White Housing, Green Letters, One Sided, Battery Backup						
EXE1-U-S-2GA-B	Edge-Lit Exit Sign, Surface Mount, Aluminum Housing, Green Letters, Two Sided, Battery Backup	√					
EXE1-U-S-2GB-B	Edge-Lit Exit Sign, Surface Mount, Black Housing, Green Letters, Two Sided, Battery Backup	✓					
EXE1-U-S-2GW-B	Edge-Lit Exit Sign, Surface Mount, White Housing, Green Letters, Two Sided, Battery Backup	•					
RECESSED MOUNT							
EXE1-U-R-1RA-B	Edge-Lit Exit Sign, Recessed Mount, Aluminum Housing, Red Letters, One Sided, Battery Backup	✓					
EXE1-U-R-1RB-B	Edge-Lit Exit Sign, Recessed Mount, White Housing, Red Letters, One Sided, Battery Backup	•					
EXE1-U-R-1RW-B	Edge-Lit Exit Sign, Recessed Mount, Black Housing, Red Letters, One Sided, Battery Backup	•					
EXE1-U-R-2RA-B	Edge-Lit Exit Sign, Recessed Mount, Aluminum Housing, Red Letters, Two Sided, Battery Backup						
EXE1-U-R-2RB-B	Edge-Lit Exit Sign, Recessed Mount, Black Housing, Red Letters, Two Sided, Battery Backup						
EXE1-U-R-2RW-B	Edge-Lit Exit Sign, Recessed Mount, White Housing, Red Letters, Two Sided, Battery Backup						
EXE1-U-R-1GA-B	Edge-Lit Exit Sign, Recessed Mount, Aluminum Housing, Green Letters, One Sided, Battery Backup	✓					
EXE1-U-R-1GB-B	Edge-Lit Exit Sign, Recessed Mount, Black Housing, Green Letters, One Sided, Battery Backup	•					
EXE1-U-R-1GW-B	Edge-Lit Exit Sign, Recessed Mount, White Housing, Green Letters, One Sided, Battery Backup	•					
EXE1-U-R-2GA-B	Edge-Lit Exit Sign, Recessed Mount, Aluminum Housing, Green Letters, Two Sided, Battery Backup						
EXE1-U-R-2GB-B	Edge-Lit Exit Sign, Recessed Mount, Black Housing, Green Letters, Two Sided, Battery Backup						
EXE1-U-R-2GW-B	Edge-Lit Exit Sign, Recessed Mount, White Housing, Green Letters, Two Sided, Battery Backup						

EXEMSPEC0124 Page 2 of 2